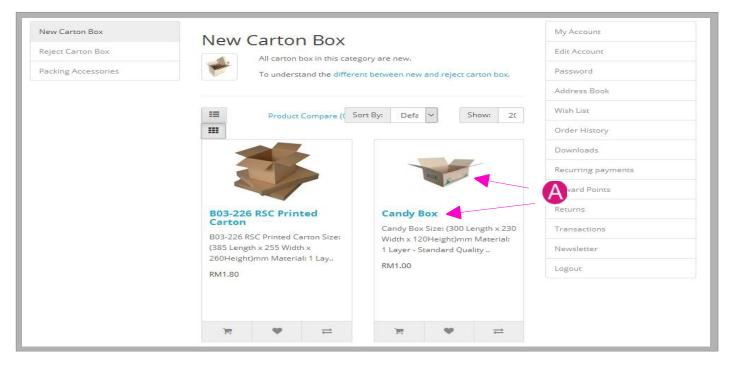
How to place an order?

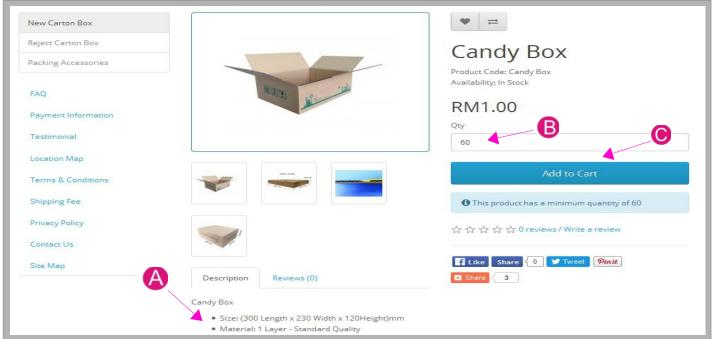


Step 1: Select Product



"A" - Click on an interested Product Photo or Product Name to see more details information.

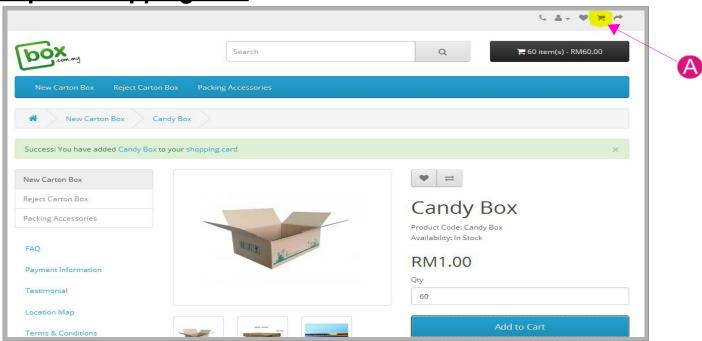
Step 2 : Place order



- "A" Study the size and details product that meet your need.
- "B" Specific the quantity you wish to buy. (Note: Minimum order qty may applied to certain products)

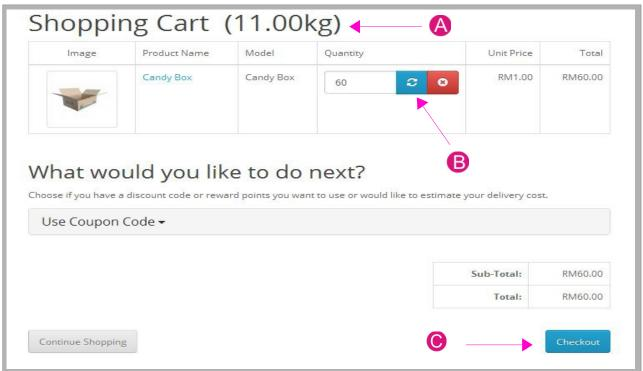
"C" - Click on "Add to Cart"

Step 3: Shopping Cart



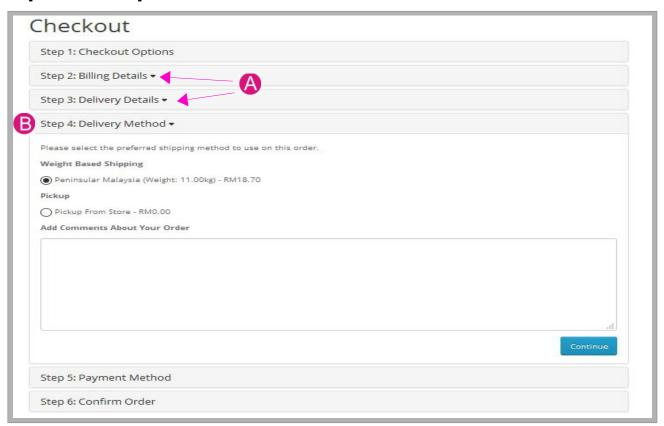
"A" - Click on Shopping Cart symbol (as highlighted in yellow) to view the summary of your order.

Step 4: Order summary



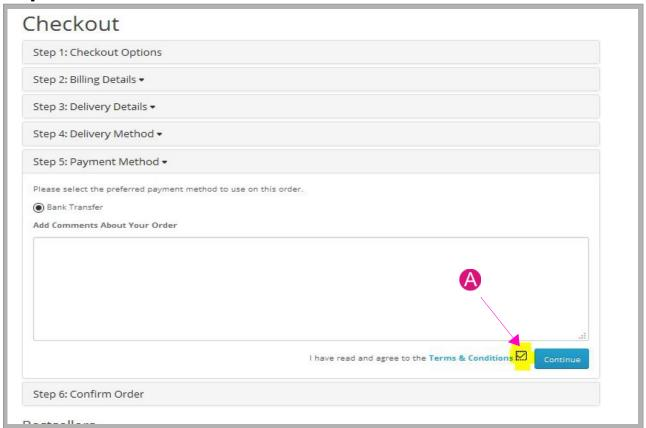
- "A" Take note the total weight of items ordered.
- "B" You may change the order quantity and then click on the refresh button.
- "C" Click "Checkout" if order information is confirmed.

Step 5 : Complete Order Form



- "A" Please enter the required information such as Billing Details and Delivery Details.
- "B" For delivery method, you can choose by shipping by us or self pickup. No shipping charges impose if you choose self pickup. For pickup address, pls refer to : http://www.box.com.my/location-map

Step 6: Confirm Order



- "A" Complete order by tick the "Term & Conditions" and "Continue" as highlighted in yellow colour.
- * Before click the "Confirm Order", please check your Order Details carefully.
- * You will receive a confirmation order with product details and payment instruction details via e-mail to your registered e-mail.
- * Pls send us proof of payment to sales@box.com.my after payment made. For more details, pls refer to : http://www.box.com.my/payment-information